FOR SALE/LEASE FORMER ART VAN FURNITURE 4095 E COURT ST, BURTON, MI 48509

Art Van Furniture



-

PROPERTY DETAILS

LOCATION:	4095 E Court St Bourton, MI 48509		
PROPERTY TYPE:	Freestanding		
DATE AVAILABLE:	Immediately		
PROPERTY TAXES:	\$90,404.23 (2020)		
BUILDING SIZE:	72,567 SF		
LOT SIZE:	6.45 AC		
LOT DIMENSIONS:	356' x 789'		
AVAILABLE SPACE:	72,567 SF		
ZONING:	C-2 (General Business)		
GLA:	72,567 SF		
TRAFFIC COUNT:	E Court ST (12,569 CPD) S Center St (21,751 CPD)		

EXCLUSIVELY LISTED BY:

MATTHEW D. SWANTKO Principal <u>mswantko@landmarkcres.com</u> 248 488 2620

MAX J. GOLDMAN Senior Director <u>mgoldman@landmarkcres.com</u> 248 488 2620



GORDON S. HYDE Senior Associate ghyde@landmarkcres.com 248 488 2620

ANDREW C. LUCKOFF Director aluckoff@landmarkcres.com 248 488 2620



TENANT ROSTER



HIGHLIGHTS

- Former Art Van Furniture Store
- Situated on just North of the I-69 & Center Rd Interchange
- Located in Burton which is a Suburb of Flint, positioned

just East of Flint in Genesee County

• Features 356' of Frontage Along East Court St

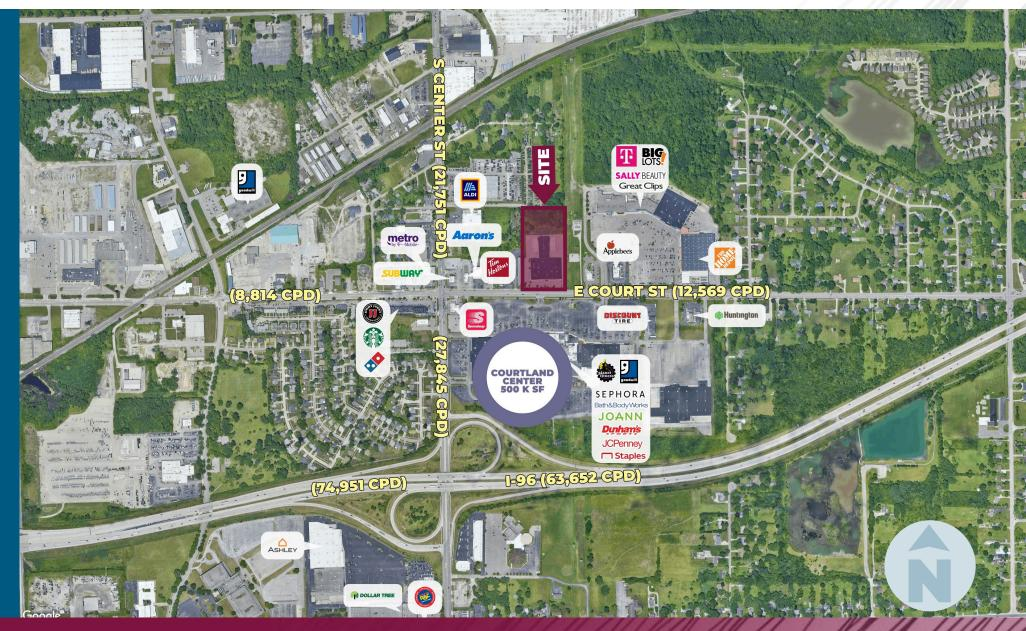


MICRO AERIAL



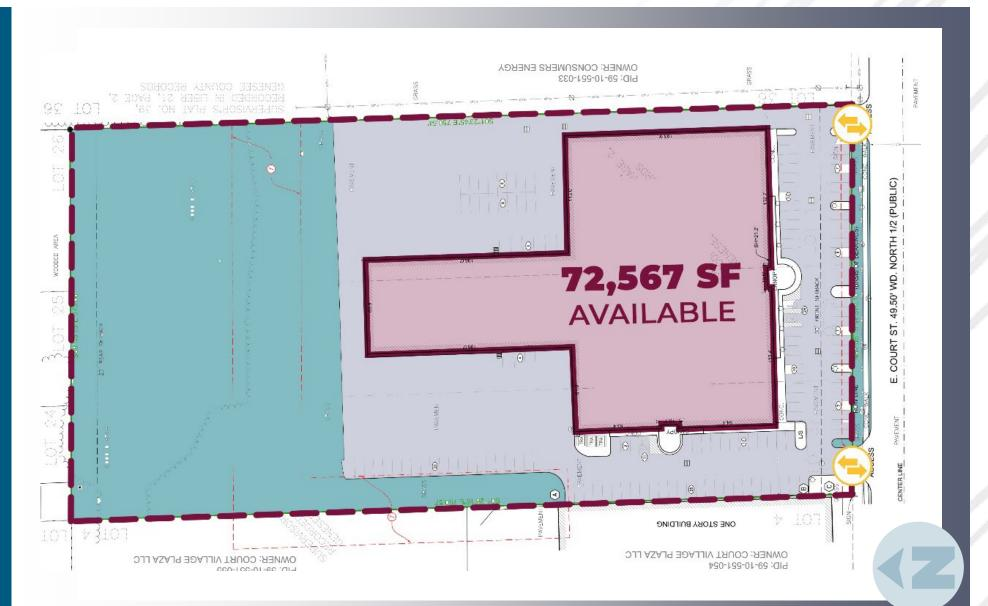


MACRO AERIAL



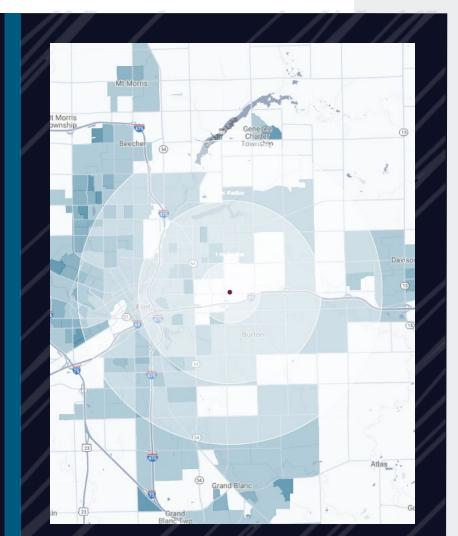
LANDMARK COMMERCIAL & REAL ESTATE & SERVICES

SURVEY





DEMOGRAPHICS



4095 E Court St, Bourton, MI 48509

LANDMARK COMMERCIAL & REAL ESTATE & SERVICES

DEMOGRAPHICS

POPULATION	1 MILE	3 MILE	5 MILE
2023 Estimated Population	2,553	46,117	123,274
2028 Projected Population	2,251	42,135	114,836
2020 Census Population	2,576	47,463	124,762
2010 Census Population	2,840	53,414	142,565
Projected Annual Growth 2023 to 2028	-2.4%	-1.7%	-1.4%
Historical Annual Growth 2010 to 2023	-0.8%	-1.1%	-1.0%
HOUSEHOLDS			
2023 Estimated Households	1,083	19,815	51,193
2028 Projected Households	963	18,279	48,101
2020 Census Households	1,118	20,378	51,795
2010 Census Households	1,196	21,905	56,620
Projected Annual Growth 2023 to 2028	-2.2%	-1.6%	-1.2%
Historical Annual Growth 2010 to 2023	-0.7%	-0.7%	-0.7%
RACE			
2023 Est. White	45.7%	64.6%	61.8%
2023 Est. Black	48.0%	27.1%	30.2%
2023 Est. Asian or Pacific Islander	0.7%	1.0%	1.3%
2023 Est. American Indian or Alaska Native	0.3%	0.4%	0.3%
2023 Est. Other Races	5.4%	6.9%	6.4%
INCOME			
2023 Est. Average Household Income	\$69,305	\$70,133	\$70,444
2023 Est. Median Household Income	\$44,344	\$48,258	\$50,057
2023 Est. Per Capita Income	\$29,455	\$30,378	\$29,527
BUSINESS			
2023 Est. Total Businesses	223	1,699	3,439
2023 Est. Total Employees	2,126	17,993	41,162

CONTACT US

MATTHEW D. **SWANTKO** Principal mswantko@landmarkcres.com 248 488 2620

GORDON S. HYDE Senior Associate

ghyde@landmarkcres.com 248 488 2620

MAX J. MG 248 488 2620

GOLDMAN Senior Director mgoldman@landmarkcres.com

ANDREW C. LUCKOFF Director

aluckoff@landmarkcres.com 248 488 2620

LANDMARK COMMERCIAL A REAL ESTATE A SERVICES

