# FOR LEASE PRIME ENDCAP OPPORTUNITY - CHESTERFIELD SQUARE

51347-51405 GRATIOT AVE, CHESTERFIELD, MI 48051





#### PROPERTY DETAILS

**LOCATION:** 51347-51405 Gratiot Ave

Chesterfield, MI 48051

**PROPERTY TYPE:** Shopping Center

**DATE AVAILABLE:** Immediately

**RENT:** Contact Broker

**NNN EXPENSE:** \$4.75/ SF

**BUILDING SIZE:** 66,420 SF

**AVAILABLE SPACE:** Inline: 3,300 SF

Endcap: 3,843 SF

**ZONING:** C-2

**TRAFFIC COUNT:** Gratiot Ave (28,010 CPD)

23 Mile Rd (19,913 CPD)

#### **EXCLUSIVELY LISTED BY:**



## **ANTHONY J.** VITALE

Director
<u>avitale@landmarkcres.com</u> **248 488 2620** 



#### **JOHN** KELLO

Managing Director jkello@landmarkcres.com 248 488 2620

Contact Broker

\$4.75/SF

**RENT** 

NNN

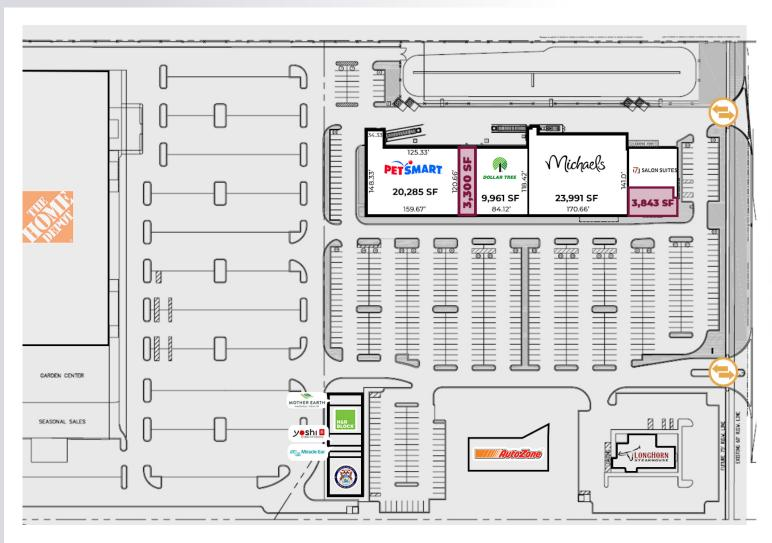
#### **TENANT ROSTER**



#### **DESCRIPTION**

Chesterfield Square features an excellent opportunity to locate at the vibrant intersection of Gratiot Ave & 23 Mile Rd. This well-established community center is situated in a densely populated sub-regional market in the heart of one of Macomb County's major retail corridors which boasts traffic counts in excess of 37,000 vehicles per day.

## SITE PLAN







## **VIEW NORTHEAST**



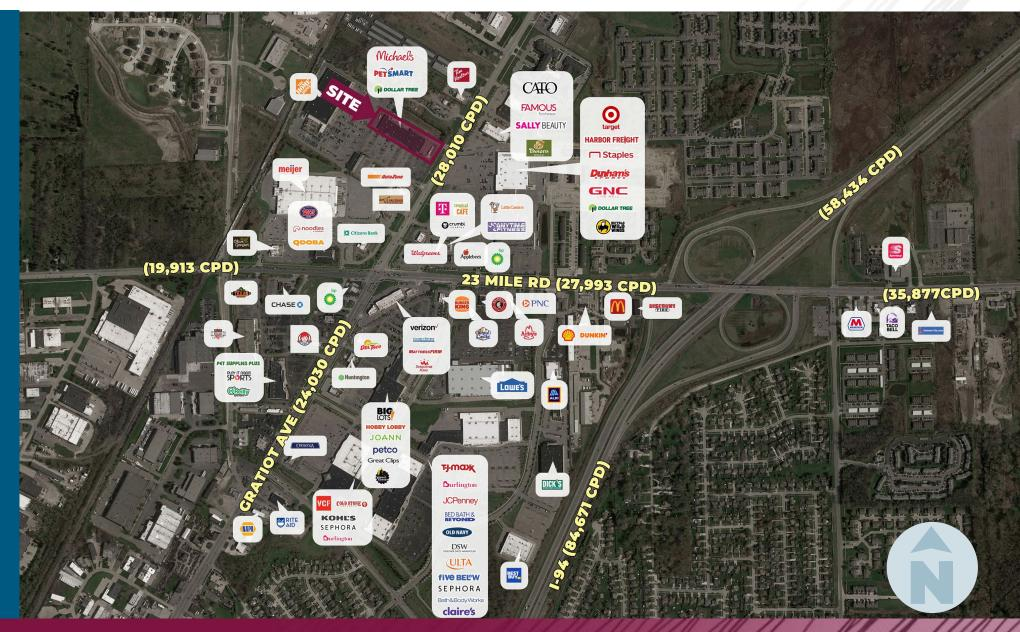
## **VIEW EAST**



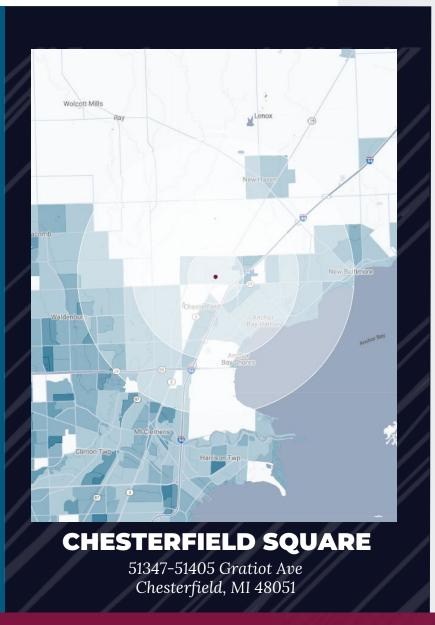
## VIEW SOUTHWEST



## MACRO AERIAL



## **DEMOGRAPHICS**



## **DEMOGRAPHICS**

POPULATION	1 MILE	3 MILE	5 MILE
	6.171	46,444	106,562
2023 Estimated Population 2028 Projected Population	7,209	50,784	117,464
'	*	•	,
2020 Census Population	5,673	43,336	101,204
2010 Census Population	5,104	39,368	91,586
Projected Annual Growth 2023 to 2028	3.4%	1.9%	2.0%
Historical Annual Growth 2010 to 2023	1.6%	1.4%	1.3%
HOUSEHOLDS			
2023 Estimated Households	2,554	18,348	40,157
2028 Projected Households	2,978	20,064	44,156
2020 Census Households	2,270	16,685	36,823
2010 Census Households	1,953	14,591	32,384
Projected Annual Growth 2023 to 2028	3.3%	1.9%	2.0%
Historical Annual Growth 2010 to 2023	2.4%	2.0%	1.8%
RACE			
2023 Est. White	78.2%	82.3%	80.2%
2023 Est. Black	12.8%	10.0%	11.2%
2023 Est. Asian or Pacific Islander	2.5%	2.5%	3.1%
2023 Est. American Indian or Alaska Native	0.2%	0.2%	0.2%
2023 Est. Other Races	6.3%	5.1%	5.3%
INCOME			
2023 Est. Average Household Income	\$83,838	\$111,651	\$115,374
2023 Est. Median Household Income	\$67,988	\$94,566	\$96,346
2023 Est. Per Capita Income	\$34,703	\$44,129	\$43,660
BUSINESS			
2023 Est. Total Businesses	287	1,171	2,600
2023 Est. Total Employees	3,079	12,212	28,903

#### **CONTACT US**



## **ANTHONY J.** VITALE

Director

avitale@landmarkcres.com **248 488 2620** 



#### **JOHN** KELLO

Managing Director jkello@landmarkcres.com 248 488 2620



30500 Northwestern Hwy, Suite 200 Farmington Hills, MI 48334 248.488.2620 LANDMARK COMMERCIAL REAL ESTATE SERVICES – Licensed Real Estate Brokers. The information above has been obtained from sources believed reliable. While we do not doubt its accuracy, we have not verified it and make no guarantee, warranty or representation about it. It is your responsibility to independently confirm its accuracy and completeness. Any projections, opinions, assumptions or estimates are used for example only and do not represent the current or future performance of the property. The value of this transaction to you depends on tax and other factors which should be evaluated by your tax, financial and legal advisors. You and your advisors should conduct a careful, independent investigation of the property to determine to your satisfaction, the suitability of the property for your needs.