FOR LEASE CHESTERFIELD SHOPPING CENTER 51305-51313 GRATIOT AVE, CHESTERFIELD, MI 48051



PROPERTY DETAILS

LOCATION: 51305-51313 Gratiot Ave,

Chesterfield, MI 48051

PROPERTY TYPE: Shopping Center

DATE AVAILABLE: Immediately

RENT: \$25.00/SF NNN

NNN EXPENSE: \$4.00/SF

BUILDING SIZE: 8,679 SF

AVAILABLE SPACE: 1,000 SF &

1,200 SF (Former Restaurant Space)

ZONING: C-2

TRAFFIC COUNT: Gratiot Ave (28,010 CPD)

23 Mile Rd (27,993 CPD)

EXCLUSIVELY LISTED BY:



ANTHONY J. VITALE

Director

avitale@landmarkcres.com

248 488 2620

LOUIS J.

Managing Director lciotti@landmarkcres.com

248 488 2620

\$25.00/SF

\$4.00/SF

RENT

NNN

ANCHOR



DESCRIPTION

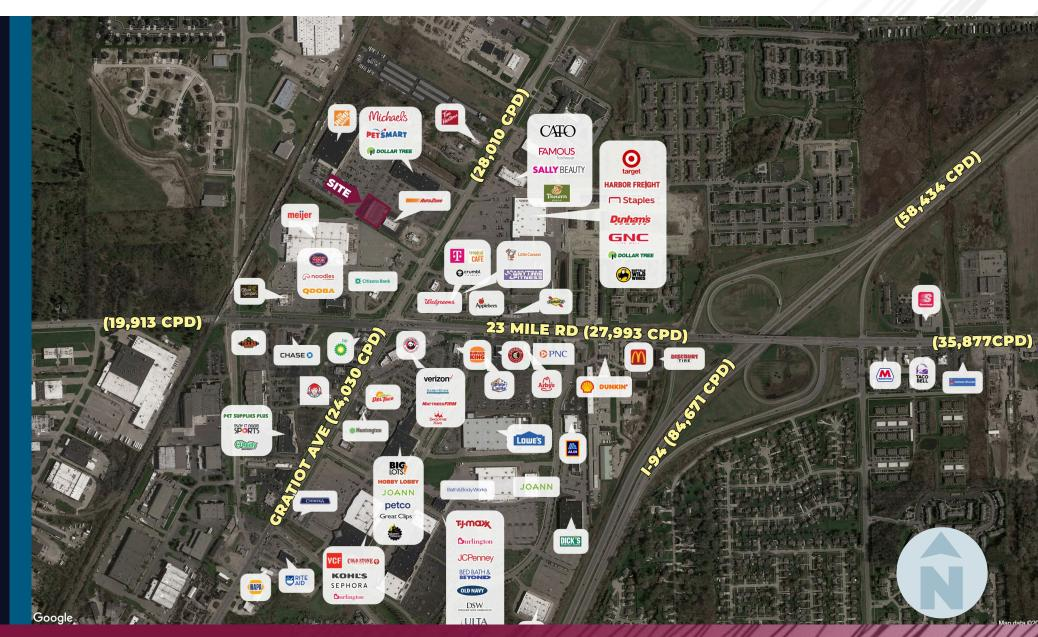
- Former Restaurant Space Available with all FF&E Included.
- Chesterfield Square features an excellent opportunity to locate at the vibrant intersection of Gratiot Avenue and 23 Mile Road. This well-established community center is situated in a densely populated sub-regional market in the heart of one of Macomb County's major retail corridors which boasts traffic counts in excess of 100,000 cars-per day. Chesterfield Square is located in the immediate area of other retailers such as Target, Meijer, Kohl's and many more.



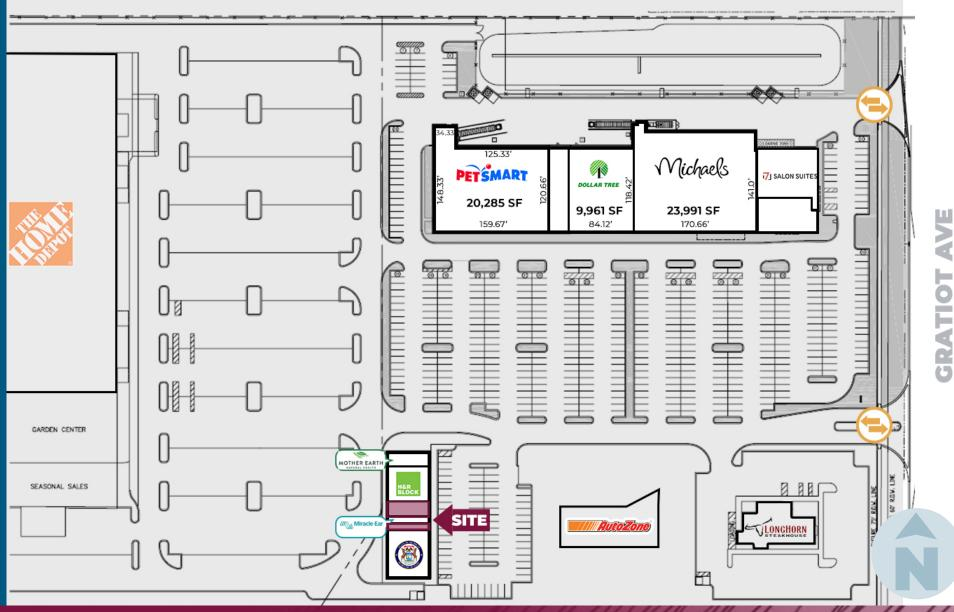
MICRO AERIAL



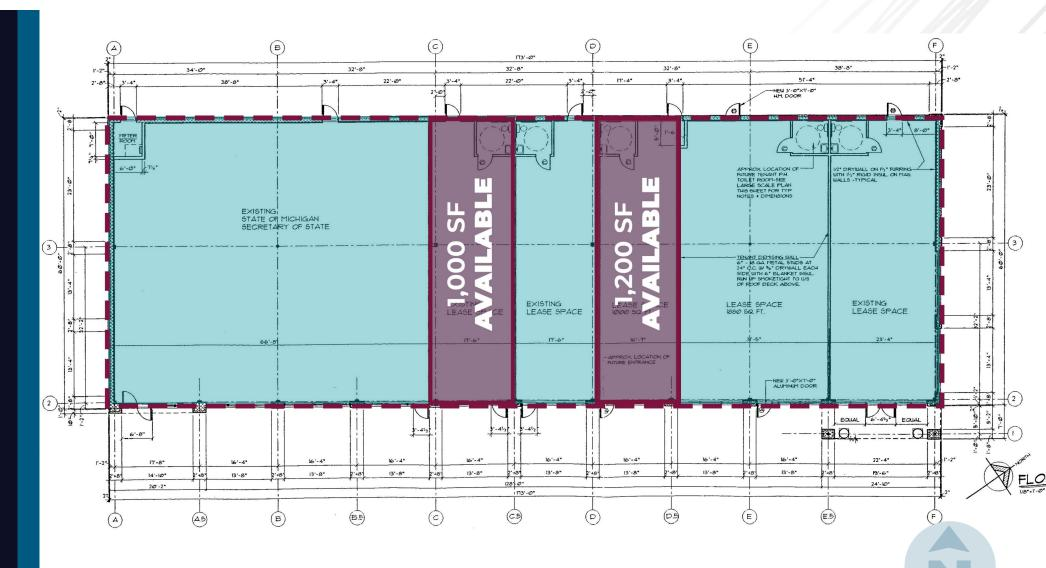
MACRO AERIAL



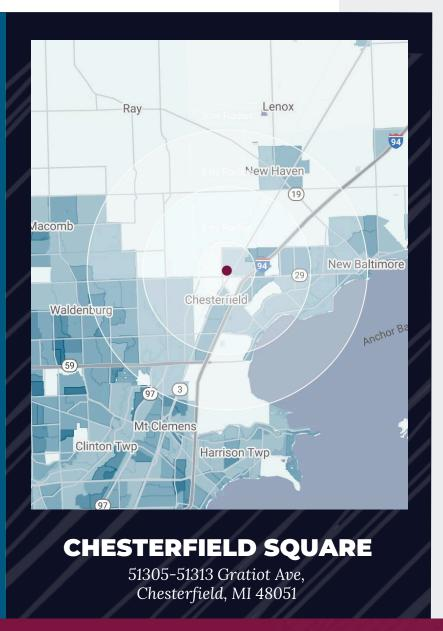
SITE PLAN



FLOOR PLAN



DEMOGRAPHICS



DEMOGRAPHICS

POPULATION	1 MILE	3 MILE	5 MILE
2023 Estimated Population	4,906	43,642	103,995
2028 Projected Population	4,970	45,666	108,792
2020 Census Population	5,061	43,314	103,263
2010 Census Population	4,473	39,327	93,460
Projected Annual Growth 2023 to 2028	0.3%	0.9%	0.9%
Historical Annual Growth 2010 to 2023	0.7%	0.8%	0.9%
HOUSEHOLDS			
2023 Estimated Households	2,021	17,026	38,261
2028 Projected Households	2,081	18,095	40,678
2020 Census Households	2,053	16,679	37,538
2010 Census Households	1,733	14,580	33,011
Projected Annual Growth 2023 to 2028	0.6%	1.3%	1.3%
Historical Annual Growth 2010 to 2023	1.3%	1.3%	1.2%
RACE			
2023 Est. White	81.0%	84.7%	82.8%
2023 Est. Black	10.6%	8.0%	9.2%
2023 Est. Asian or Pacific Islander	1.8%	1.7%	2.3%
2023 Est. American Indian or Alaska Native	0.1%	0.2%	0.2%
2023 Est. Other Races	6.5%	5.5%	5.5%
INCOME			
2023 Est. Average Household Income	\$91,352	\$115,881	\$119,432
2023 Est. Median Household Income	\$67,579	\$92,374	\$94,574
2023 Est. Per Capita Income	\$37,627	\$45,231	\$44,135
BUSINESS			
2023 Est. Total Businesses	345	1,156	2,631
2023 Est. Total Employees	4,054	12,004	29,439



CONTACT US



ANTHONY J. VITALE

Director

avitale@landmarkcres.com **248 488 2620**



LOUIS J.

Managing Director

lciotti@landmarkcres.com **248 488 2620**



30500 Northwestern Hwy, Suite 200 Farmington Hills, MI 48334 248.488.2620 LANDMARK COMMERCIAL REAL ESTATE SERVICES – Licensed Real Estate Brokers. The information above has been obtained from sources believed reliable. While we do not doubt its accuracy, we have not verified it and make no guarantee, warranty or representation about it. It is your responsibility to independently confirm its accuracy and completeness. Any projections, opinions, assumptions or estimates are used for example only and do not represent the current or future performance of the property. The value of this transaction to you depends or tax and other factors which should be evaluated by your tax, financial and legal advisors. You and your advisors should conduct a careful, independent investigation of the property to determine to your satisfaction, the suitability of the property for your needs.