



PROPERTY DETAILS

LOCATION: 20550 Hoover St

Detroit, MI 48205

PROPERTY TYPE: Freestanding

DATE AVAILABLE: Immediately

SALES PRICE: \$1,100,000.00

RENT: \$7.00/SF

NNN EXPENSE: Absolute Net

PROPERTY TAXES: \$15,960.00

BUILDING SIZE: 27,500 SF

LOT SIZE: 1.01 AC

ZONING: M-3 General Industrial District

TRAFFIC COUNT: 8 Mile Rd (43,283 CPD)

EXCLUSIVELY LISTED BY:



\$1,100,000.00

\$7.00/SF

ABSOLUTE NET

SALE PRICE

RENT

NNN

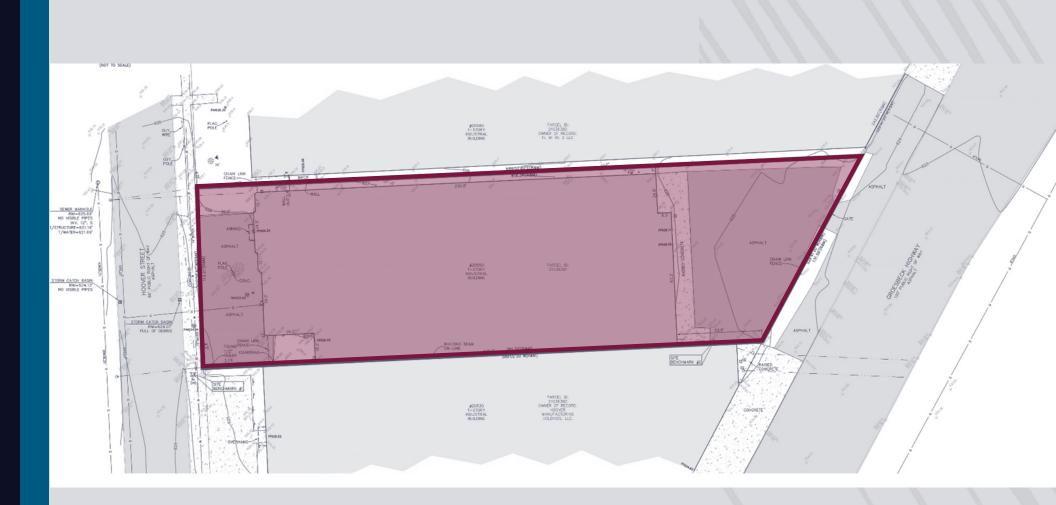
HIGHLIGHTS

- 27,500 SF Industrial Building
- (2) 12'x16' grade level doors
- 13'-24' clear height
- Municipal approved Medical Green Zone Cannabis
 Site (Grow/Processing)
- Land Use and Zoning Approval from the City of Detroit for cultivation and processing
- All license types possible, subject to application

PLAT



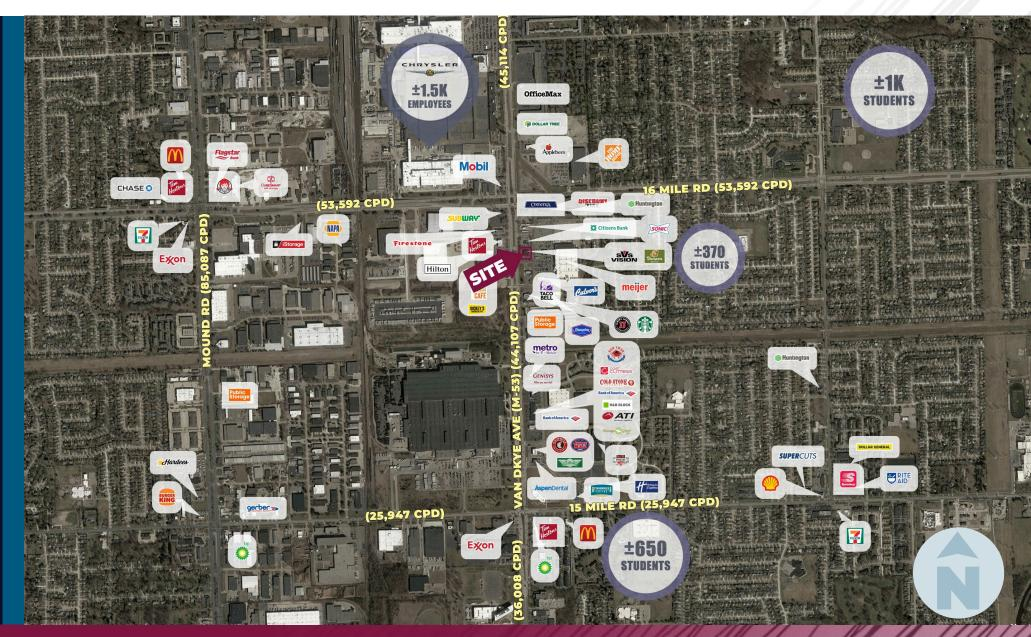
SURVEY



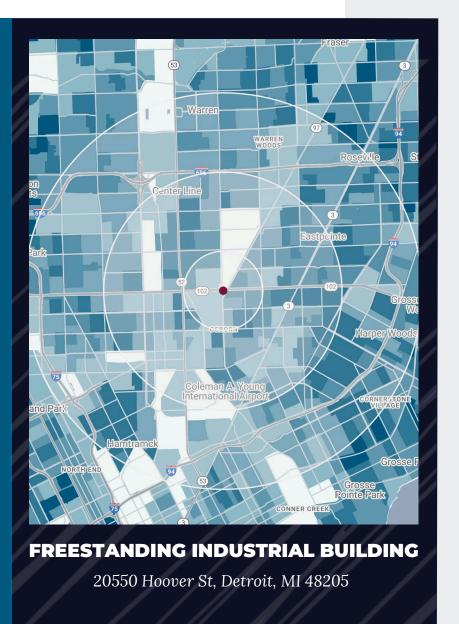
MICRO AERIAL



MACRO AERIAL



DEMOGRAPHICS



DEMOGRAPHICS

POPULATION	1 MILE	3 MILE	5 MILE
2023 Estimated Population	13,664	126,912	377,614
2028 Projected Population	13,679	126,981	374,974
2020 Census Population	13,394	126,399	378,887
2010 Census Population	15,552	139,878	401,004
Projected Annual Growth 2023 to 2028	-	-	-0.1%
Historical Annual Growth 2010 to 2023	-0.9%	-0.7%	-0.4%
HOUSEHOLDS			
2023 Estimated Households	4,779	46,583	142,561
2028 Projected Households	4,776	46,694	141,901
2020 Census Households	4,616	45,864	141,384
2010 Census Households	5,271	49,358	147,137
Projected Annual Growth 2023 to 2028	-	-	-
Historical Annual Growth 2010 to 2023	-0.7%	-0.4%	-0.2%
RACE			
2023 Est. White	22.8%	29.9%	38.8%
2023 Est. Black	71.6%	62.7%	50.5%
2023 Est. Asian or Pacific Islander	1.4%	3.4%	6.6%
2023 Est. American Indian or Alaska Native	0.2%	0.2%	0.2%
2023 Est. Other Races	4.0%	3.9%	4.0%
INCOME			
2023 Est. Average Household Income	\$52,188	\$63,165	\$65,944
2023 Est. Median Household Income	\$37,917	\$46,487	\$50,627
2023 Est. Per Capita Income	\$18,275	\$23,246	\$24,971
BUSINESS			
2023 Est. Total Businesses	378	3,707	10,927
2023 Est. Total Employees	4,463	41,266	111,129



CONTACT US





30500 Northwestern Hwy, Suite 200 Farmington Hills, MI 48334 248.488.2620 landmarkcres.com LANDMARK COMMERCIAL REAL ESTATE SERVICES – Licensed Real Estate Brokers. The information above has been obtained from sources believed reliable. While we do not doubt its accuracy, we have not verified it and make no guarantee, warranty or representation about it. It is your responsibility to independently confirm its accuracy and completeness. Any projections, opinions, assumptions or estimates are used for example only and do not represent the current or future performance of the property. The value of this transaction to you depends on tax and other factors which should be evaluated by your tax, financial and legal advisors. You and your advisors should conduct a careful, independent investigation of the property to determine to your satisfaction, the suitability of the property for your needs.

