



PROPERTY DETAILS

LOCATION:	19230 Fort St Riverview, MI 48193		
PROPERTY TYPE:	Restaurant		
DATE AVAILABLE:	Immediately		
SALES PRICE:	\$650,000.00		
PROPERTY TAXES:	\$17,220.85		
BUILDING SIZE:	5,753 SF		
LOT SIZE:	0.18 AC		
ZONING:	B2-COM		
TRAFFIC COUNT:	Sibley Rd (16,061 CPD) Fort St (29,454 CPD)		

EXCLUSIVELY LISTED BY:



VITALE Director avitale@landmarkcres.com 248 488 2620

MATTHEW D. **SWANTKO** Principal mswantko@landmarkcres.com 248 488 2620

LANDMARK COMMERCIAL & REAL ESTATE & SERVICES

FREESTANDING RESTAURANT BUILDING | 19230 FORT ST, RIVERVIEW,

\$650,000.00

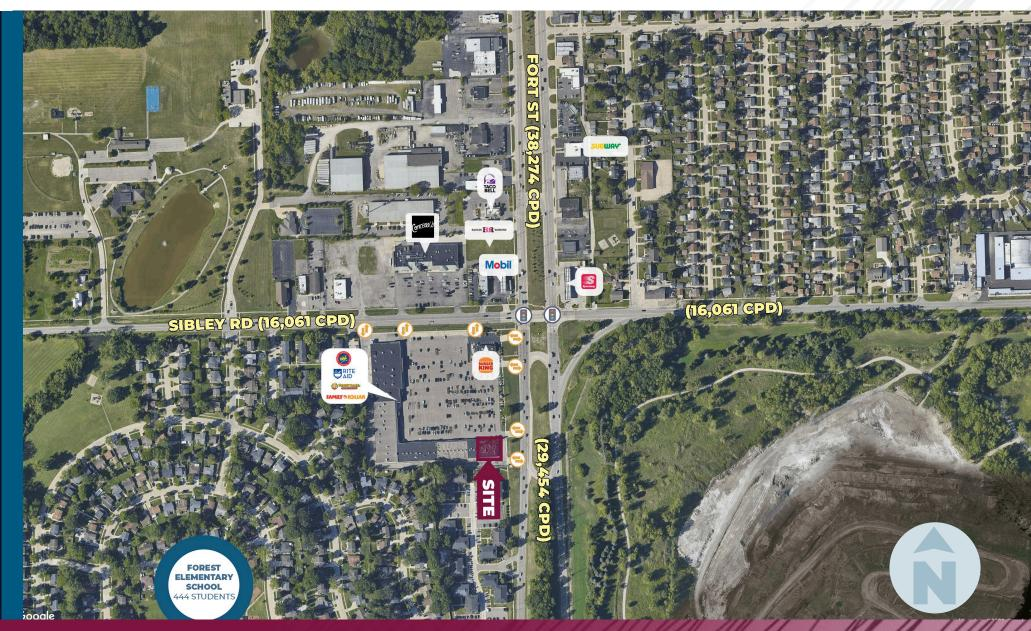
SALES PRICE

HIGHLIGHTS

- Fully Equipped Freestanding Restaurant Building
- Large Parking Field
- Pylon Signage
- Immediately Adjacent to Rite Aid, Family Dollar, Rent-

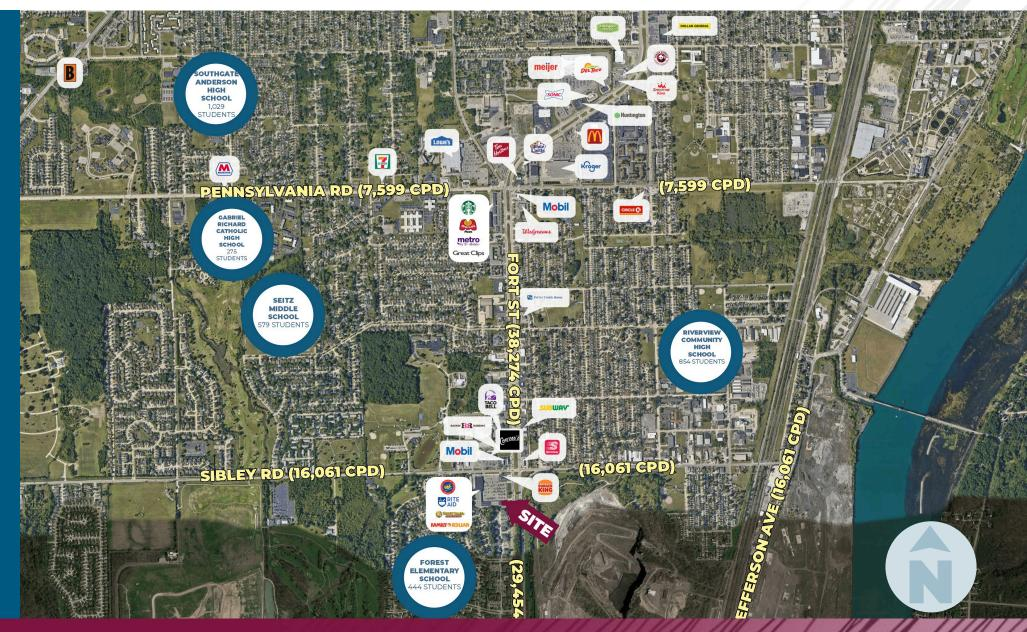
A-Center, and many other national retailers.

MICRO AERIAL





MACRO AERIAL



LANDMARK COMMERCIAL & REAL ESTATE & SERVICES































DEMOGRAPHICS



FREESTANDING RESTAURANT BUILDING

19230 Fort St, Riverview, MI 48193



DEMOGRAPHICS

POPULATION	1 MILE	3 MILE	5 MILE
2024 Estimated Population	8,182	63,125	150,851
2029 Projected Population	8,138	61,347	146,709
2020 Census Population	8,899	66,950	160,510
2010 Census Population	8,770	67,393	159,028
Projected Annual Growth 2024 to 2029	-0.1%	-0.6%	-0.5%
Historical Annual Growth 2010 to 2024	-0.5%	-0.5%	-0.4%
HOUSEHOLDS			
2024 Estimated Households	3,718	28,098	65,994
2029 Projected Households	3,699	27,227	63,992
2020 Census Households	3,847	29,117	68,165
2010 Census Households	3,732	28,244	65,581
Projected Annual Growth 2024 to 2029	-0.1%	-0.6%	-0.6%
Historical Annual Growth 2010 to 2024	-	-	-
RACE			
2024 Est. White	84.5%	84.3%	79.2%
2024 Est. Black	7.5%	6.2%	9.1%
2024 Est. Asian or Pacific Islander	1.4%	1.9%	2.7%
2024 Est. American Indian or Alaska Native	0.3%	0.4%	0.4%
2024 Est. Other Races	6.3%	7.1%	8.5%
INCOME			
2024 Est. Average Household Income	\$99,320	\$100,801	\$96,503
2024 Est. Median Household Income	\$77,812	\$73,886	\$73,375
2024 Est. Per Capita Income	\$45,444	\$45,005	\$42,315
BUSINESS			
2024 Est. Total Businesses	201	2,011	4,498
2024 Est. Total Employees	1,862	20,938	48,626

CONTACT US

ANTHONY J. VITALE Director

avitale@landmarkcres.com
248 488 2620

MATTHEW D. SWANTKO Principal

mswantko@landmarkcres.com 248 488 2620



30500 Northwestern Hwy, Suite 200 Farmington Hills, MI 48334 248.488.2620 landmarkcres.com LANDMARK COMMERCIAL REAL ESTATE SERVICES – Licensed Real Estate Brokers. The information above has been obtained from sources believed reliable. While we do not doubt its accuracy, we have not verified it and make no guarantee, warranty or representation about it. It is your responsibility to independently confirm its accuracy and completeness. Any projections, opinions, assumptions or estimates are used for example only and do not represent the current or future performance of the property. The value of this transaction to you depends on tax and other factors which should be evaluated by your tax, financial and legal advisors. You and your advisors should conduct a careful, independent investigation of the property to determine to your satisfaction, the suitability of the property for your needs.

