# FOR SALE FREESTANDING DRIVE-THRU RESTAURANT BUILDING

6308 N WAYNE RD, WESTLAND, MI 48185





#### PROPERTY DETAILS

**LOCATION:** 6308 N Wayne Rd,

Westland, MI 48185

**PROPERTY TYPE:** Restaurant

**DATE AVAILABLE:** Immediately

**SALES PRICE:** \$495,000.00

**PROPERTY TAXES:** \$14,233.04

**BUILDING SIZE:** 2,839 SF

LOT SIZE: 0.64 AC

**ZONING:** CB-3

**TRAFFIC COUNT:** Wayne Rd (28,953 CPD)

#### EXCLUSIVELY LISTED BY:



## **MATTHEW D.** SWANTKO

Principal
mswantko@landmarkcres.com
248 488 2620



## **ANTHONY J.** VITALE

 $\frac{Director}{avitale@landmarkcres.com}$ 

248 488 2620

\$495,000.00

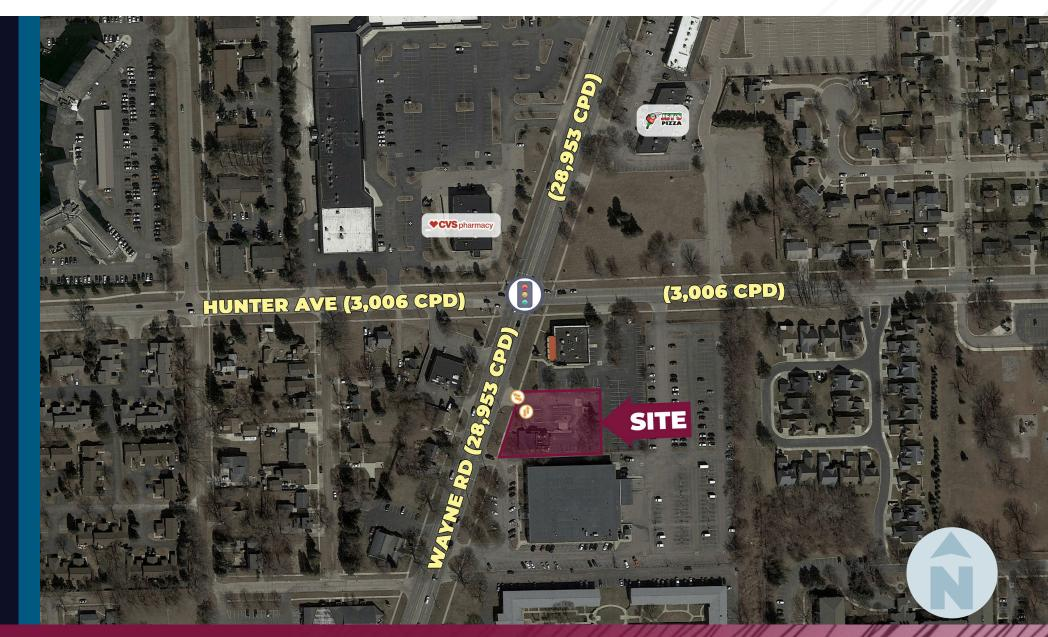
#### **SALES PRICE**

#### **HIGHLIGHTS**

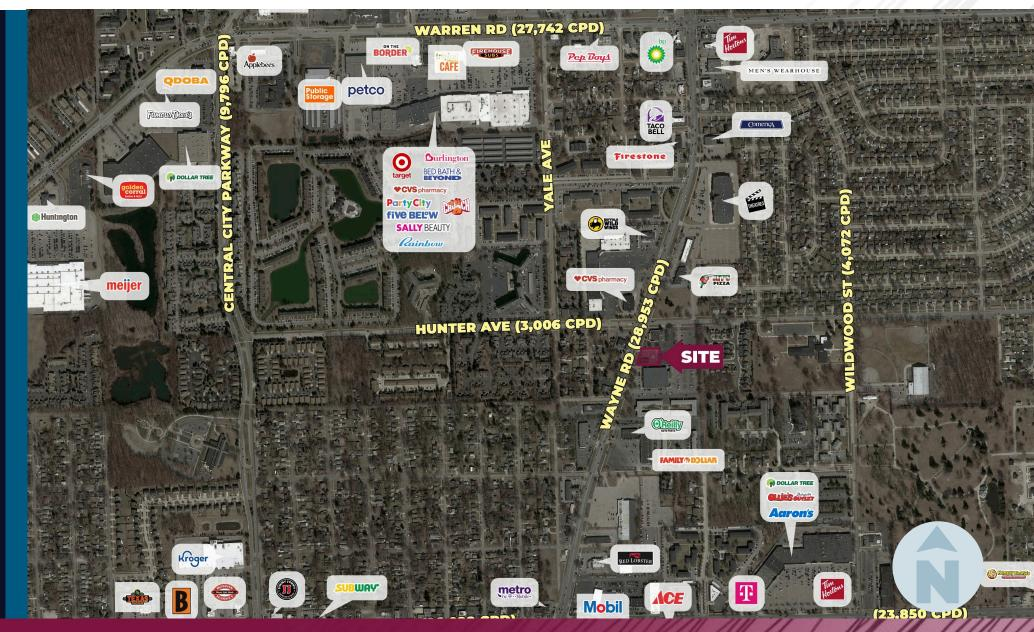
- Fully Equipped Freestanding Drive-Thru Restaurant Building.
- Newly Renovated Building Including Interior and Exterior Improvements.
- · Ample Parking.
- Monument Signage.
- Multiple Points of Ingress/Egress.




## MICRO AERIAL



#### MACRO AERIAL



## PLAT



# SITE PHOTOS



#### **DEMOGRAPHICS**



## **DEMOGRAPHICS**

POPULATION	1 MILE	3 MILE	5 MILE
2023 Estimated Population	14,516	109,895	275,027
2028 Projected Population	15,385	107,379	267,591
2020 Census Population	13,792	114,439	284,949
2010 Census Population	13,688	112,491	279,064
Projected Annual Growth 2023 to 2028	1.2%	-0.5%	-0.5%
Historical Annual Growth 2010 to 2023	0.5%	-0.2%	-0.1%
HOUSEHOLDS			
2023 Estimated Households	7,866	49,633	116,801
2028 Projected Households	8,571	49,657	116,138
2020 Census Households	7,102	50,084	118,202
2010 Census Households	6,746	47,597	113,146
Projected Annual Growth 2023 to 2028	1.8%	-	-0.1%
Historical Annual Growth 2010 to 2023	1.3%	0.3%	0.2%
RACE			
2023 Est. White	61.1%	68.3%	65.8%
2023 Est. Black	27.9%	21.3%	22.9%
2023 Est. Asian or Pacific Islander	3.8%	3.9%	4.8%
2023 Est. American Indian or Alaska Native	0.3%	0.3%	0.3%
2023 Est. Other Races	6.9%	6.2%	6.2%
INCOME			
2023 Est. Average Household Income	\$60,590	\$85,509	\$95,764
2023 Est. Median Household Income	\$53,303	\$66,797	\$72,205
2023 Est. Per Capita Income	\$32,978	\$38,729	\$40,787
BUSINESS			
2023 Est. Total Businesses	586	3,062	9,499
2023 Est. Total Employees	5,207	30,237	111,198

#### **CONTACT US**



# MATTHEW D. SWANTKO

Principal

mswantko@landmarkcres.com **248 488 2620** 



# ANTHONY J. VITALE

Director

avitale@landmarkcres.com **248 488 2620** 



30500 Northwestern Hwy, Suite 200 Farmington Hills, MI 48334 248.488.2620 LANDMARK COMMERCIAL REAL ESTATE SERVICES – Licensed Real Estate Brokers. The information above has been obtained from sources believed reliable. While we do not doubt its accuracy, we have not verified it and make no guarantee, warranty or representation about it. It is your responsibility to independently confirm its accuracy and completeness. Any projections, opinions, assumptions or estimates are used for example only and do not represent the current or future performance of the property. The value of this transaction to you depends on tax and other factors which should be evaluated by your tax, financial and legal advisors. You and your advisors should conduct a careful, independent investigation of the property to determine to your satisfaction, the suitability of the property for your needs.