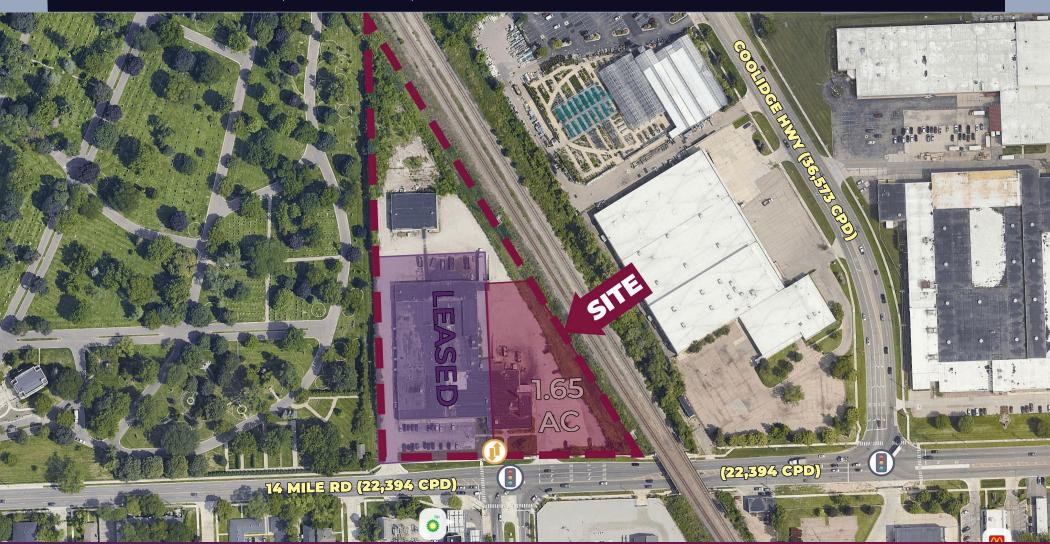
FOR LEASE/SALE FUTURE DEVELOPMENT 3200 W. 14 MILE RD, ROYAL OAK, MI 48073





PROPERTY DETAILS

LOCATION: 3200 W. 14 Mile Rd.

Royal Oak, MI 48073

Vacant Land **PROPERTY TYPE:**

\$2,500,000.00 **SALES PRICE:**

\$150,000.00 (Land Lease) **RENT:**

TBD PROPERTY TAXES:

5.63 (Irregular) LOT SIZE:

Retail Industrial **ZONING:**

1.65 AC **GROSS LEASABLE AREA:**

14 Mile Rd (22,394 CPD) TRAFFIC COUNT:

EXCLUSIVELY LISTED BY:



Managing Director lciotti@landmarkcres.com \$2,500,000.00

\$150,000.00 (LAND LEASE)

SALES PRICE

RENT

ANCHORS/TENANT ROSTER

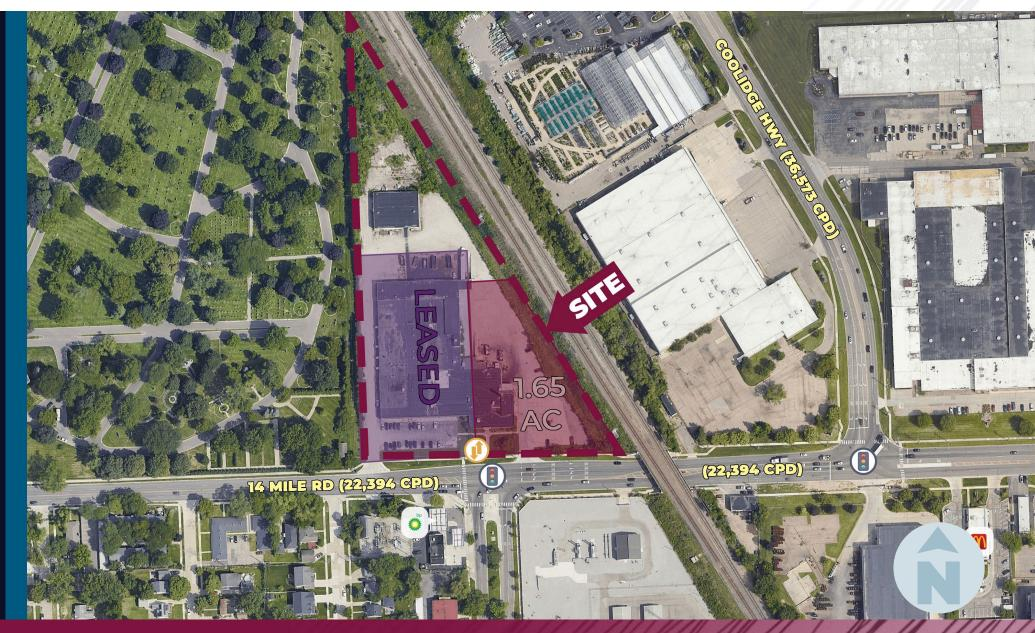


HIGHLIGHTS

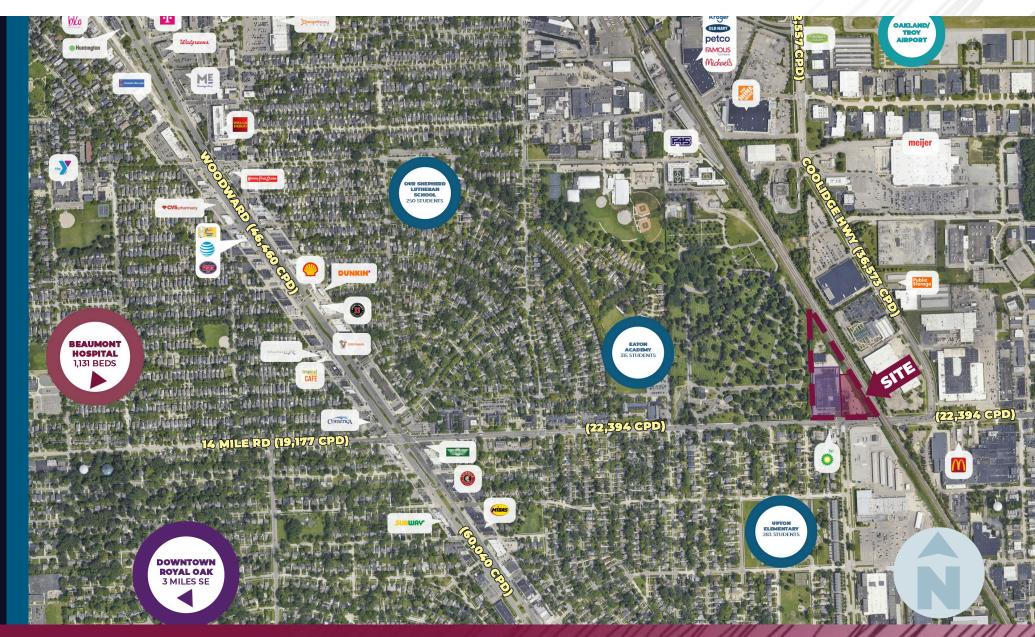
- New Development in Royal Oak.
- Major Intersection of Coolidge & 14 Mile Road.
- Gas Station Anchoring West Side of Property.
- 1.65 Acres Available for Car Wash or Fast-Food with Drive-Thru on the Eastern Portion of the Lot.
- Newly Created Intersection with Traffic Light Allowing Full Access.



MICRO AERIAL



MACRO AERIAL






POTENTIAL LAYOUT





POTENTIAL LAYOUT



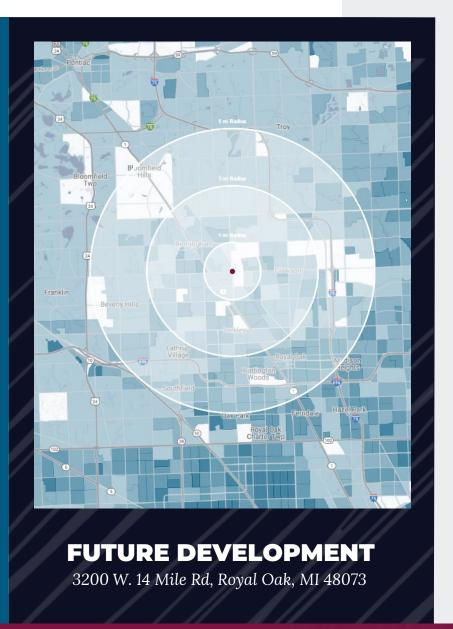


PLAT





DEMOGRAPHICS



DEMOGRAPHICS

POPULATION	1 MILE	3 MILE	5 MILE
2023 Estimated Population	10,918	112,897	268,361
2028 Projected Population	10,474	105,108	254,141
2020 Census Population	11,178	115,209	273,739
2010 Census Population	10,634	110,932	264,907
Projected Annual Growth 2023 to 2028	-0.8%	-1.4%	-1.1%
Historical Annual Growth 2010 to 2023	0.2%	0.1%	0.1%
HOUSEHOLDS			
2023 Estimated Households	5,820	51,349	116,543
2028 Projected Households	5,571	47,507	109,709
2020 Census Households	5,882	52,678	119,341
2010 Census Households	5,535	50,216	113,568
Projected Annual Growth 2023 to 2028	-0.9%	-1.5%	-1.2%
Historical Annual Growth 2010 to 2023	0.4%	0.2%	0.2%
RACE			
2023 Est. White	80.0%	77.8%	70.6%
2023 Est. Black	7.3%	9.4%	15.8%
2023 Est. Asian or Pacific Islander	7.7%	8.3%	9.3%
2023 Est. American Indian or Alaska Native	0.2%	0.1%	0.1%
2023 Est. Other Races	4.8%	4.3%	4.2%
INCOME			
2023 Est. Average Household Income	\$125,254	\$163,581	\$159,966
2023 Est. Median Household Income	\$99,845	\$114,753	\$113,332
2023 Est. Per Capita Income	\$66,783	\$74,445	\$69,558
BUSINESS			
2023 Est. Total Businesses	863	9,100	19,019
2023 Est. Total Employees	17,686	108,952	252,246

CONTACT US





30500 Northwestern Hwy, Suite 200 Farmington Hills, MI 48334 248.488.2620 landmarkcres.com LANDMARK COMMERCIAL REAL ESTATE SERVICES – Licensed Real Estate Brokers. The information above has been obtained from sources believed reliable. While we do not doubt its accuracy, we have not verified it and make no guarantee, warranty or representation about it. It is your responsibility to independently confirm its accuracy and completeness. Any projections, opinions, assumptions or estimates are used for example only and do not represent the current or future performance of the property. The value of this transaction to you depends on tax and other factors which should be evaluated by your tax, financial and legal advisors. You and your advisors should conduct a careful, independent investigation of the property to determine to your satisfaction the suitability of the property for your needs.

