FOR LEASE WASHTENAW SHOPPES

3360-3378 WASHTENAW AVE, ANN ARBOR, MI 48104





PROPERTY DETAILS

LOCATION: 3360-3378 Washtenaw Ave,

Ann Arbor, MI 48104

PROPERTY TYPE: Shopping Center

DATE AVAILABLE: Immediately

RENT: \$24.00/SF NNN

NNN EXPENSES: \$9.00/SF

BUILDING SIZE: 9,275 SF

AVAILABLE SPACE: 1,000 SF

ZONING: C-3, Commercial

TRAFFIC COUNT: Washtenaw Ave (29,538 CPD)

S Huron Parkway (13,537 CPD)

EXCLUSIVELY LISTED BY:



ALESSANDRO D.BORTOLOTTI

Associate
<u>abortolotti@landmarkcres.com</u>
248 488 2620



LOUIS J.

Managing Director lciotti@landmarkcres.com 248 488 2620 \$24.00/SF NNN

\$9.00/SF

RENT

NNN

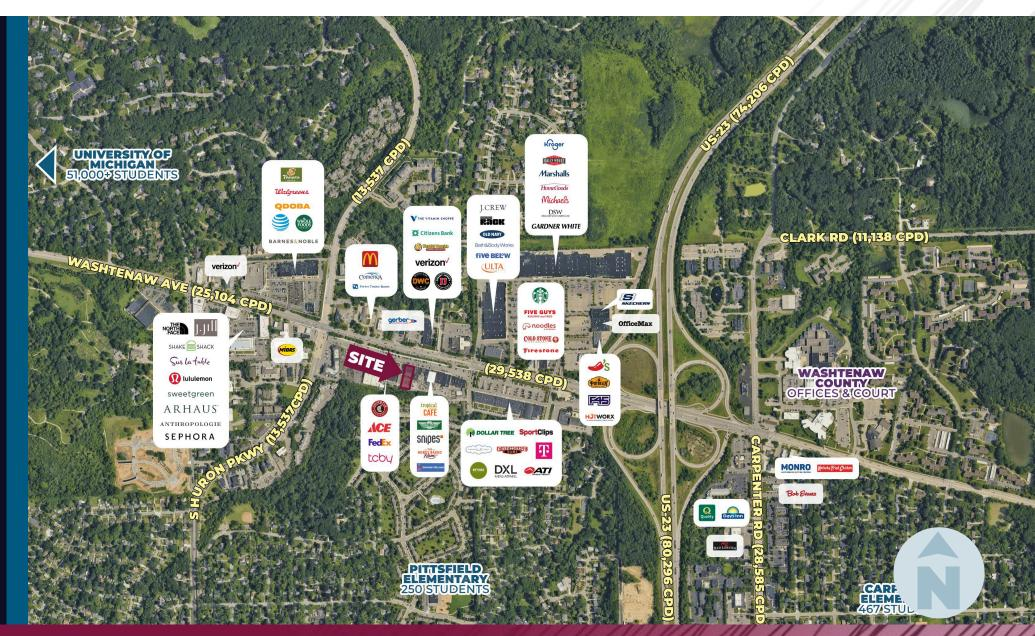
TENANT ROSTER



HIGHLIGHTS

- Second Floor Retail Space Available
 - 1,000 SF in Size
- Dedicated Parking Lot in the Rear, as well as City Parking Directly in front.
- Excellent Visibility from the Heavily Trafficked Washtenaw Ave.
- Close Proximity to Downtown Ann Arbor, University of Michigan, and dozens of National Retailers.

MACRO AERIAL



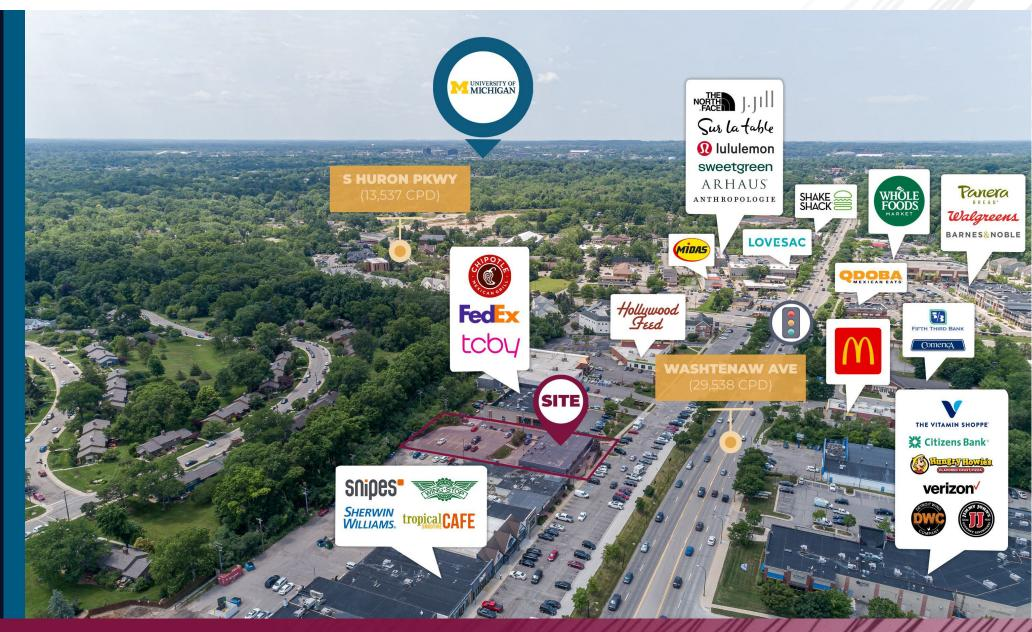
PLAT



SOUTHWEST VIEW



WEST VIEW



NORTHEAST VIEW



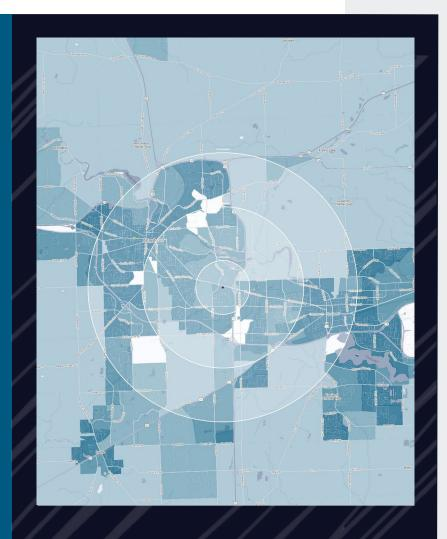
EAST VIEW



SOUTH VIEW



DEMOGRAPHICS



WASHTENAW SHOPPES

3360-3378 Washtenaw Shoppes, Ann Arbor, MI 48104

DEMOGRAPHICS

POPULATION	1 MILE	3 MILE	5 MILE
2024 Estimated Population	7,265	84,275	190,891
2029 Projected Population	7,300	83,293	189,693
2020 Census Population	7,234	86,613	195,193
2010 Census Population	7,475	80,381	179,335
Projected Annual Growth 2024 to 2029	-	-0.2%	-0.1%
Historical Annual Growth 2010 to 2024	-0.2%	0.3%	0.5%
HOUSEHOLDS			
2024 Estimated Households	3,270	34,013	80,847
2029 Projected Households	3,401	34,610	83,044
2020 Census Households	3,191	34,049	80,150
2010 Census Households	3,212	31,977	74,217
Projected Annual Growth 2024 to 2029	0.8%	0.4%	0.5%
Historical Annual Growth 2010 to 2024	0.1%	0.5%	0.6%
RACE			
2024 Est. White	69.5%	65.6%	65.8%
2024 Est. Black	11.6%	12.7%	12.6%
2024 Est. Asian or Pacific Islander	10.8%	13.7%	13.9%
2024 Est. American Indian or Alaska Native	0.4%	0.2%	0.2%
2024 Est. Other Races	7.7%	7.8%	7.5%
INCOME			
2024 Est. Average Household Income	\$129,667	\$103,497	\$111,589
2024 Est. Median Household Income	\$77,852	\$73,807	\$79,330
2024 Est. Per Capita Income	\$58,411	\$43,394	\$48,443
BUSINESS			
2024 Est. Total Businesses	503	3,757	8,415
2024 Est. Total Employees	4,599	52,353	108,958

CONTACT US



ALESSANDRO D.BORTOLOTTI

Associate

abortolotti@landmarkcres.com **248 488 2620**



LOUIS J.

Managing Director lciotti@landmarkcres.com

248 488 2620



30500 Northwestern Hwy, Suite 200 Farmington Hills, MI 48334 248.488.2620 LANDMARK COMMERCIAL REAL ESTATE SERVICES – Licensed Real Estate Brokers. The information above has been obtained from sources believed reliable. While we do not doubt it accuracy, we have not verified it and make no guarantee, warranty or representation about it. It is your responsibility to independently confirm its accuracy and completeness. Any projections opinions, assumptions or estimates are used for example only and do not represent the current of tuture performance of the property. The value of this transaction to you depends on tax and othe factors which should be evaluated by your tax, financial and legal advisors. You and your advisors should conduct a careful, independent investigation of the property to determine to you satisfaction the suitability of the property for your needs.

