FOR SALE/LEASE

FREESTANDING RESTAURANT & BANQUET FACILITY

36470 MORAVIAN DR, CLINTON TWP, MI 48035





PROPERTY DETAILS

LOCATION: 36470 Moravian Dr,

Clinton Twp, MI 48035

PROPERTY TYPE: Freestanding

DATE AVAILABLE: Immediately

SALES PRICE: \$2,499,000.00

RENT: \$11.00/SF NNN

NNN EXPENSE: \$5.00/SF

PROPERTY TAXES: \$31,150.00

BUILDING SIZE: 11,000 SF

LOT SIZE: 1.19 AC

AVAILABLE SPACE: 9,000 SF Restaurant & Banquet Space

ZONING: B-2

TRAFFIC COUNT: Moravian Dr (9,114 CPD)

Garfield Rd (27,597 CPD)

EXCLUSIVELY LISTED BY:





\$2,499,000.00

\$11.00/SF NNN

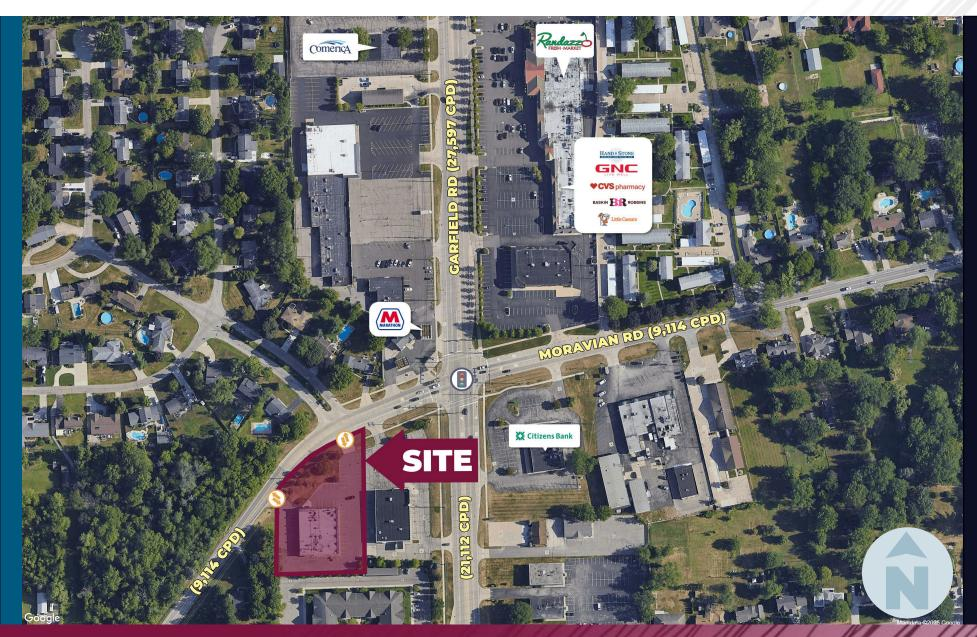
SALES PRICE

RENT

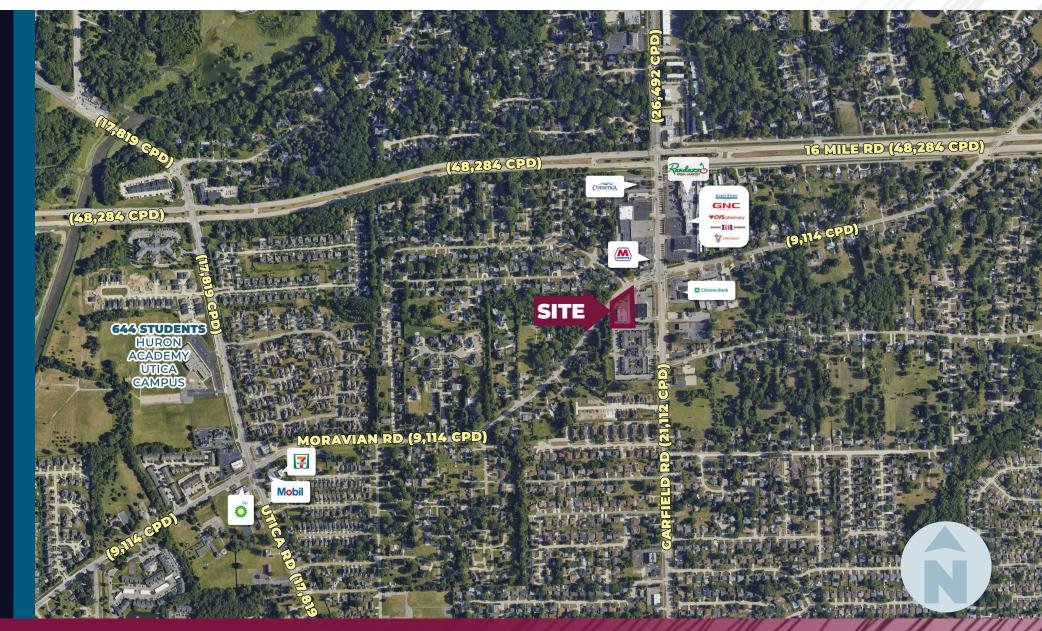
HIGHLIGHTS

- \$500,000.00 for Purchase of Liquor License and Furniture, Fixtures & Equipment (Terms and List are Available).
- Fully Equipped Restaurant and Banquet Facility
- Pylon Sign
- Two Tenants Currently Located in the Center (Giant New York Pizza and Deli; Aunt Debi's Pampered Paws) Paying Gross Rents.
- Further Details to Follow when Speaking with Broker.

MICRO AERIAL



MACRO AERIAL



DINING ROOM PHOTOS







KITCHEN PHOTOS





KITCHEN PHOTOS






PYLON SIGN



DEMOGRAPHICS



DEMOGRAPHICS

POPULATION	1 MILE	3 MILE	5 MILE
2024 Estimated Population	9,712	107,572	296,662
2029 Projected Population	10,189	107,649	295,682
2020 Census Population	9,039	107,629	296,672
2010 Census Population	9,027	106,706	291,285
Projected Annual Growth 2024 to 2029	1.0%	-	-
Historical Annual Growth 2010 to 2024	0.5%	-	0.1%
HOUSEHOLDS			
2024 Estimated Households	4,424	45,734	130,084
2029 Projected Households	4,642	46,065	130,657
2020 Census Households	4,216	45,358	128,172
2010 Census Households	4,066	44,142	123,119
Projected Annual Growth 2024 to 2029	1.0%	0.1%	-
Historical Annual Growth 2010 to 2024	0.6%	0.3%	0.4%
RACE			
2024 Est. White	79.9%	77.4%	75.8%
2024 Est. Black	12.9%	13.8%	15.3%
2024 Est. Asian or Pacific Islander	2.8%	4.0%	4.2%
2024 Est. American Indian or Alaska Native	0.1%	0.2%	0.2%
2024 Est. Other Races	4.2%	4.5%	4.6%
INCOME			
2024 Est. Average Household Income	\$94,873	\$97,276	\$93,496
2024 Est. Median Household Income	\$73,340	\$76,774	\$73,639
2024 Est. Per Capita Income	\$43,240	\$41,425	\$41,101
BUSINESS			
2024 Est. Total Businesses	338	2,894	9,782
2024 Est. Total Employees	3,499	28,974	115,338

CONTACT US



LOUIS J. CIOTTI Managing Director

lciotti@landmarkcres.com
248 488 2620



ANTHONY J. VITALE

Director

avitale@landmarkcres.com **248 488 2620**



30500 Northwestern Hwy, Suite 200 Farmington Hills, MI 48334 248.488.2620 LANDMARK COMMERCIAL REAL ESTATE SERVICES – Licensed Real Estate Brokers. The information above has been obtained from sources believed reliable. While we do not doubt its accuracy, we have not verified it and make no guarantee, warranty or representation about it. It is your responsibility to independently confirm its accuracy and completeness. Any projections, opinions, assumptions or estimates are used for example only and do not represent the current or future performance of the property. The value of this transaction to you depends or tax and other factors which should be evaluated by your tax, financial and legal advisors. You and your advisors should conduct a careful, independent investigation of the property to determine to your satisfaction, the suitability of the property for your needs.